Passenger Safety Awareness:

U.S. Airways Flight 1549

Cynthia L. Corbett, M.A.

Principal Investigator

Cabin Safety Research
FAA Civil Aerospace Medical Institute



NTSB Docket Management System

http://www.ntsb.gov/Dockets/Aviation/DCA09MA026/default.htm

Loss of Thrust in Both Engines After Encountering a Flock of Birds and Subsequent Ditching on the Hudson River US Airways Flight 1549
AirbusA320-214, N106US
Weehawken, New Jersey
January 15, 2009
NTSB/AAR-10/03



Data Collection

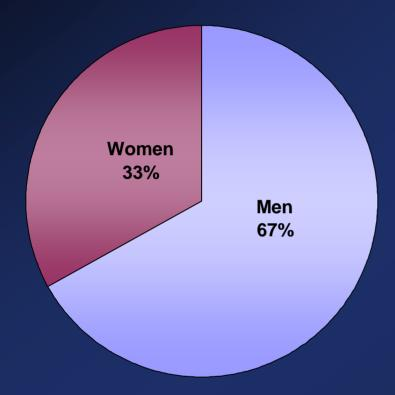


+N = 142

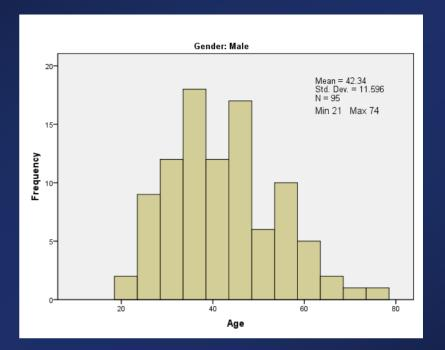
- > 77 completed questionnaires (Ex. 6-I, File ID 420160, 420166)
- > 65 interview transcripts (Ex. 6-A, File ID 420151)

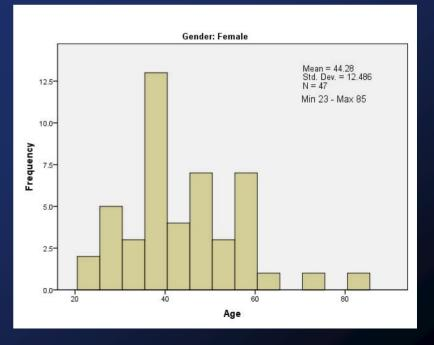


Passenger Demographics

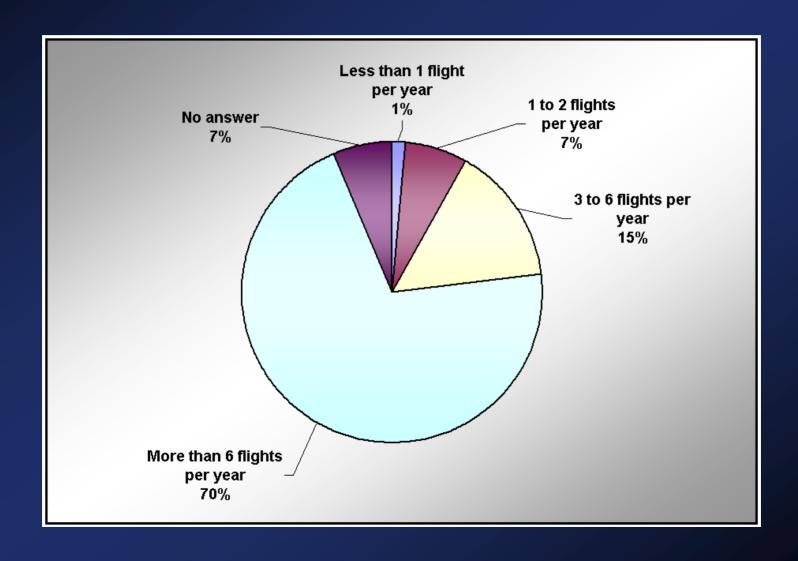


3 Men and 1 Woman had evacuated an aircraft before.

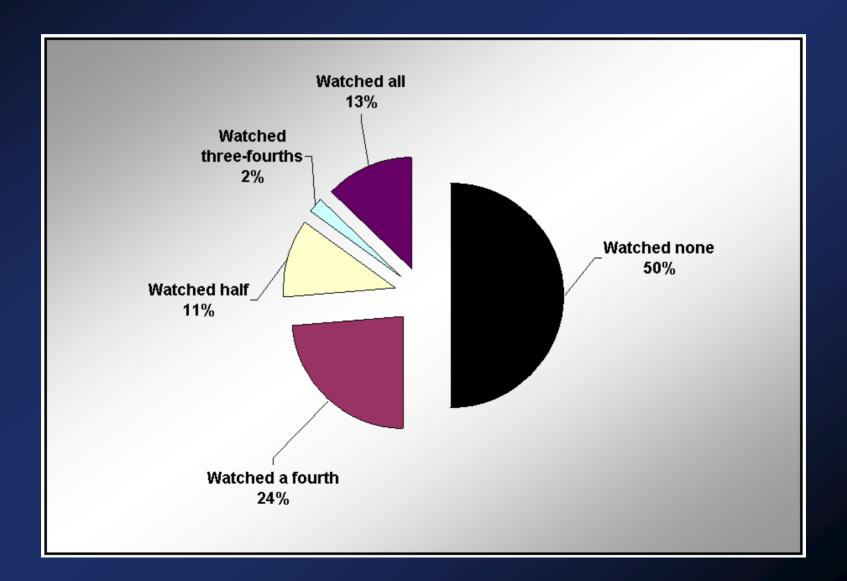




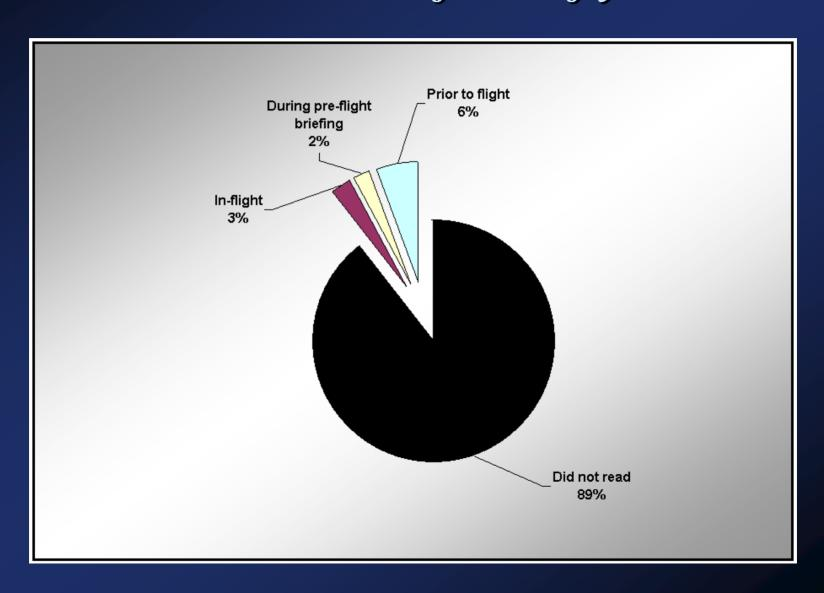
How often do you travel by air?



How much of the preflight safety presentation did you watch?



When did you read the safety instruction card in the seatback in front of you?



Passenger Safety Awareness: Still Ignorant After All These Years

→ Phase 1


• Apr 2000 through Jun 2000 (Pre-9/11)


→ Phase 2


 Nov 2002 through Aug 2003 (Post-9/11)

→ Phase 3

• Jul 2004 through Feb 2006 (Later)



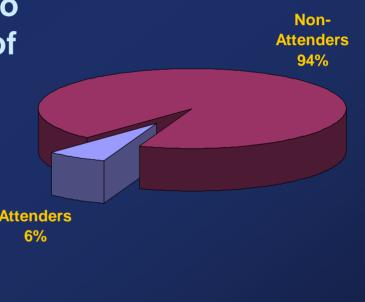




Passenger Safety Awareness

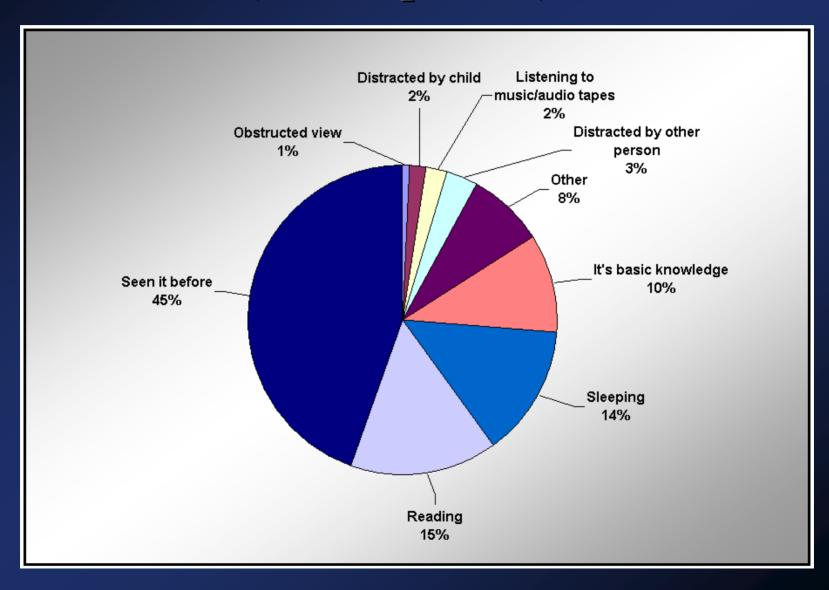
→ Only 9 passengers reported to have watched at least some of the safety presentation <u>AND</u> read the briefing card.

That is, only 6% of the passengers might have been classified as "Attenders" by previously-used measure.

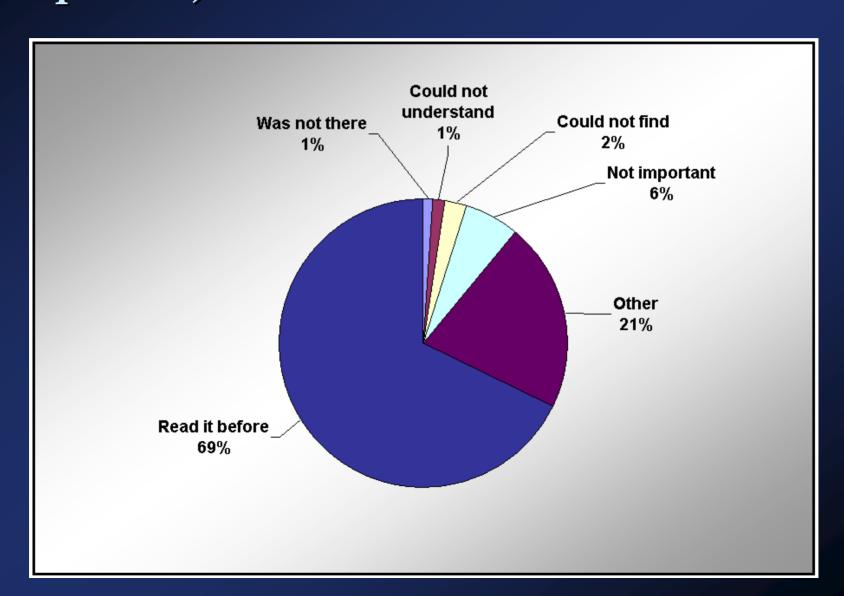




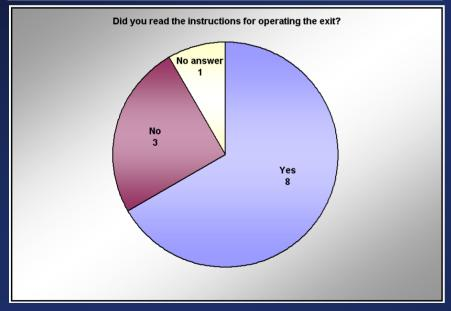
Indicate why you did not watch the whole presentation. (125 responses)



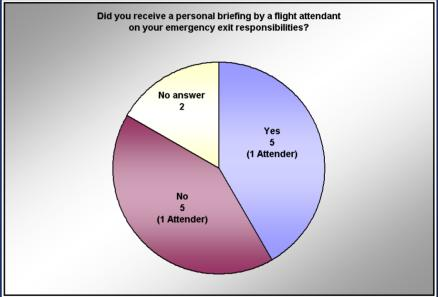
Why did you not read the safety card? (81 Responses)

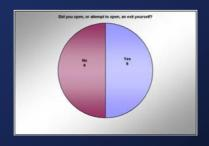


2 Attenders 10 NonAttenders



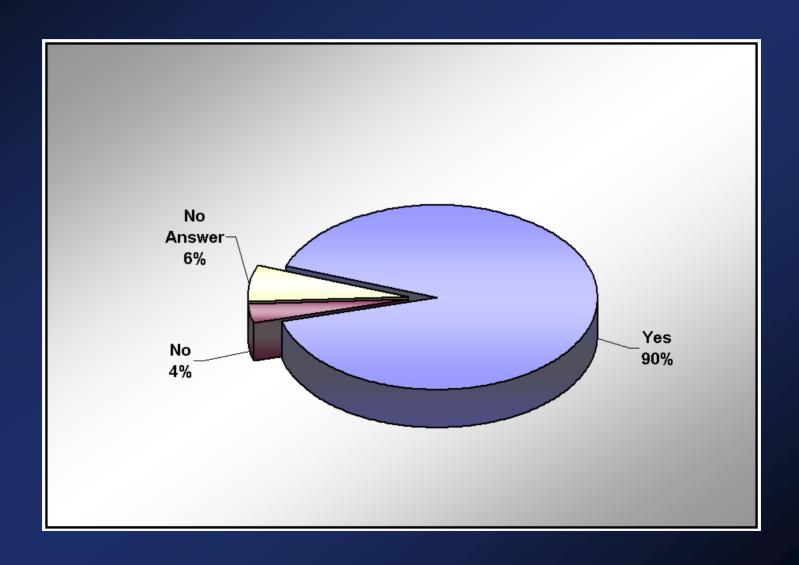
Exit Row Passengers

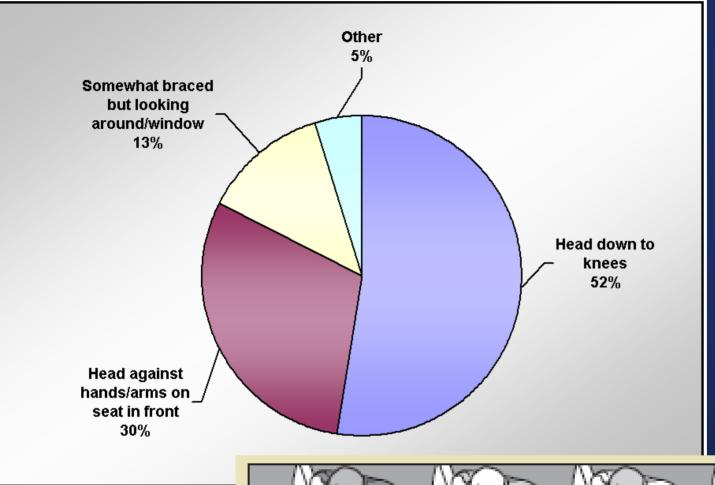




No report of difficulty opening the exit.

Did you brace for impact?







DOT/FAA/AM-08/20 Effective Presentation Media for Passenger Safety I: Comprehension of Briefing Card Pictorials and Pictograms



- Fully describe what you think these people are doing.
- Why do you think they are doing different things.
- Pictogram Comprehension Score: 58.9%

Flotation devices

> Seat Cushions

- > 77 reported that they retrieved cushion from their own or another seat
- > 10 reported that a cushion was given to them

Life Vests

- ➤ 10 reported that they retrieved the life vest from under their seat
- "Of the estimated 33 passengers who reported eventually having a life vest, only 4 confirmed that they were able to complete the donning process..."



Pictogram Comprehension Score Segments 8, 9, 10: 49.1%




Previously identified predictors of attending and non-attending

- Flight Experience
- → Age
- Education level
- Knowledge of safety information
- Passenger Self Protection



Research reflects Reality





For more information:

cynthia.corbett@faa.gov

