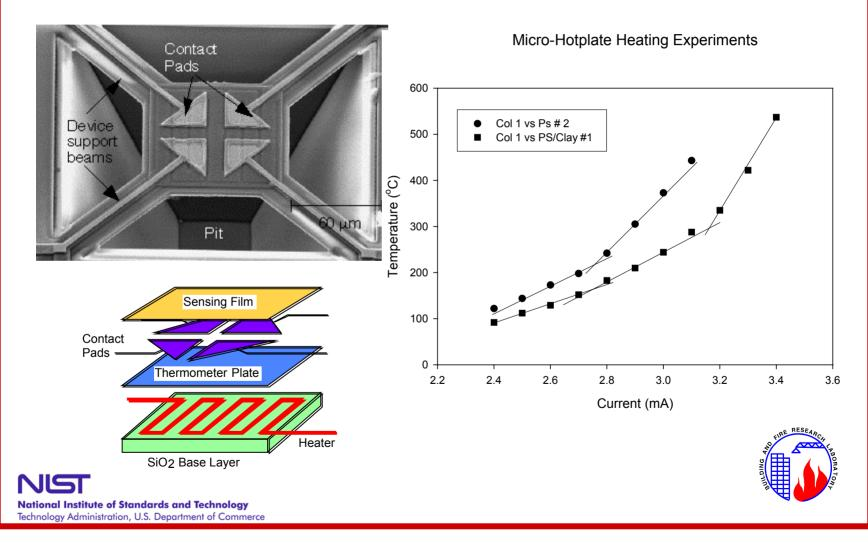
Further Developments in Modeling the Thermal Decomposition of Polymers

Marc R. Nyden Building and Fire Research Laboratory National Institute of Standards and Technology Gaithersburg, MD 20899 marc.nyden@nist.gov

Stanislav I. Stoliarov and Phillip R. Westmoreland Dept of Chemical Engineering Univ. Massachusetts Amherst Amherst MA 01003-3110

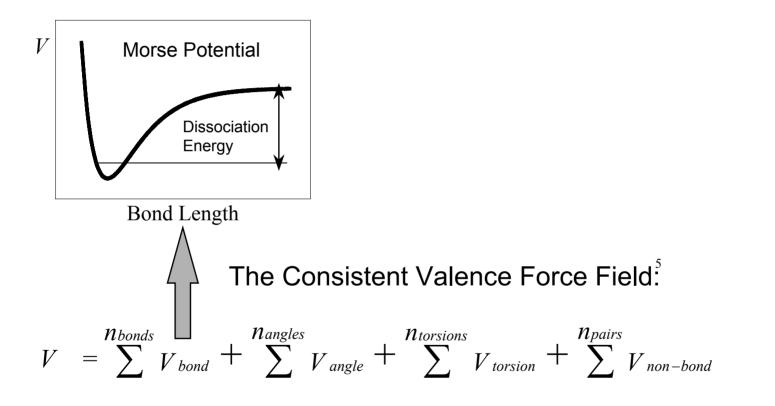


Molecular Level Understanding of Materials Flammability



Principles of Classical Molecular Dynamics

Эf



5. Dauber-Osguthorpe, P.; Roberts, V. A.; Osguthorpe, D. J.; Wolff, J.; Genest, M.; Hagler, A. T.; Structure, Function and Genetics



MD Model of Thermal Degradation in Polymers

The feature that distinguishes MD_REACT from other MD codes is that it allows for the formation of new bonds from free radical fragments that are generated when bonds in the polymer break and, thereby, accounts for the chemical reactions that play a major role in the thermal degradation process.

This is achieved using the IPC protocol to send bonding information back and forth between MD_REACT and Discover.



Reactive Force Field

$$V_{b} = D[1 - \exp(-\alpha(r - r_{e}))]^{2} - D$$

$$V_{a} = S(ij)S(jk) k_{\theta}(\theta - \theta_{e})^{2}$$

$$V_{t} = S(ij)S(jk)S(kl) k_{\phi}[1 + \cos(n\phi - \phi_{e})]$$

$$V_{nb} = \varepsilon[(\frac{r}{r})^{12} - 2(\frac{r}{r})^{6}] + \frac{\delta_{i}\delta_{j}}{r}$$





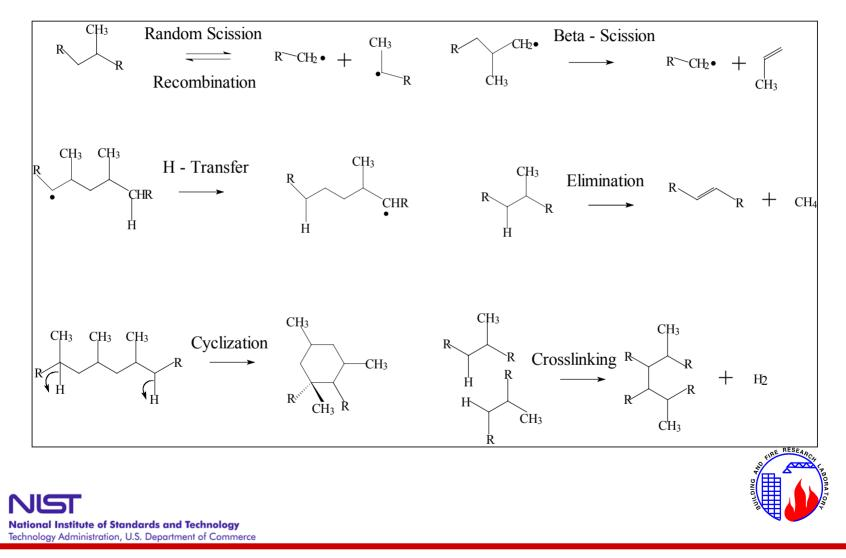
Reactive Force Field

$$S(ij) = \begin{cases} 1 & r \leq r_e \\ \frac{-V_b(ij)}{D(ij)} & r > r_e \end{cases}$$

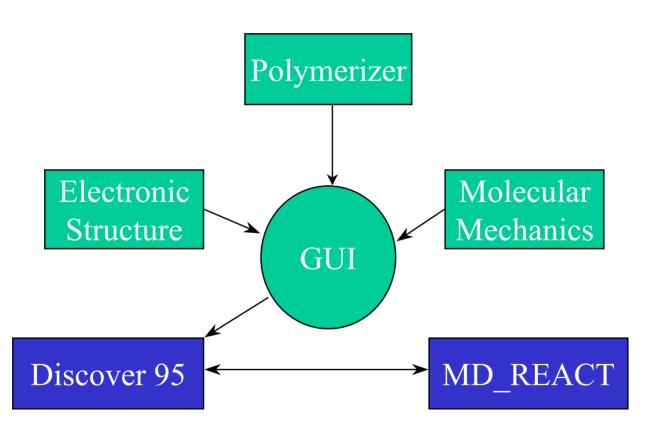
- The atoms participating in covalent bonds become radicals when the corresponding bond orders become less than a pre-determined value.
- The program sorts through all possible bonds between these free radicals and retains those corresponding to the lowest energy subject to the constraints imposed by atomic valence rules.



Available Reaction Channels

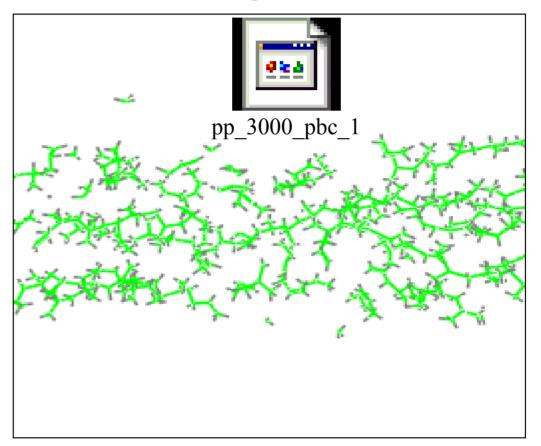


Interface to Discover 95





Thermal Degradation of PP





Thermal Degradation of PP

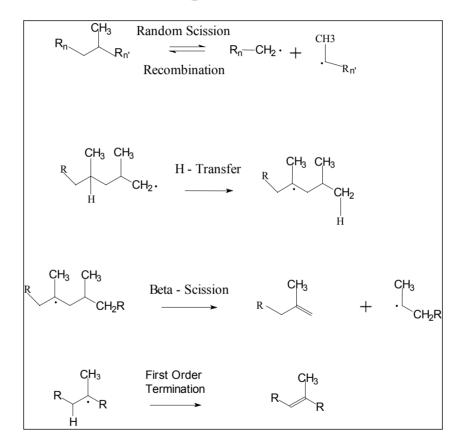
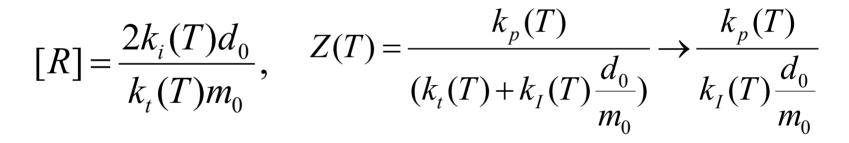


Figure 1. Major Reaction Channels in the Thermal Degradation of Polypropylene.



Kinetic Model

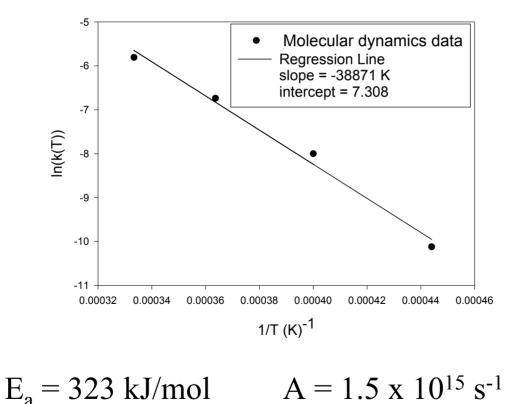
$$\frac{1}{m(t)}\frac{dm(t)}{dt} = -(2k_i(T) + [R]k_I(T))Z(T)$$



$$\frac{1}{m(t)}\frac{dm(t)}{dt} = -2k_i(T)\left[Z(T) + \frac{k_p(T)}{k_t(T)}\right]$$

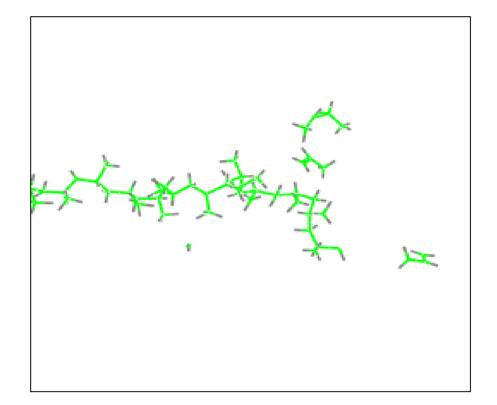


Simple Kinetic Model of Thermal Degradation Random Scission





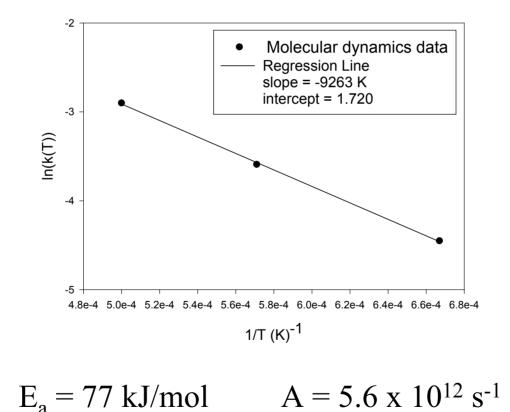
Simple Kinetic Model of Thermal Degradation Propagation





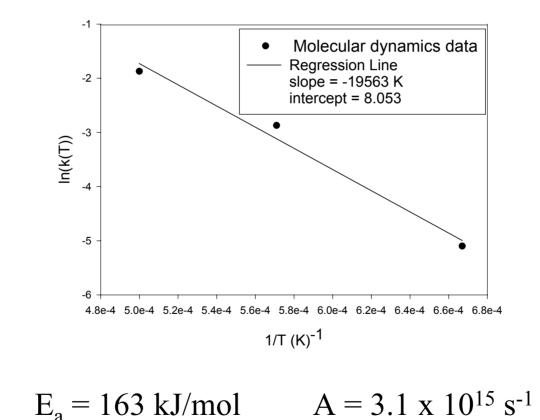


Simple Kinetic Model of Thermal Degradation Propagation



PHE RESEARCH TRADING

Simple Kinetic Model of Thermal Degradation Termination



RESEARCH PROPARIE

Simple Kinetic Model of Thermal Degradation

Rate of Mass-loss from Degrading Polypropylene

$$\frac{1}{m(t)}\frac{dm(t)}{dt} = -5.3x10^{12}\exp(-\frac{237528}{RT})$$

Experimental Values:

 $E_a = 220 \text{ kJ/mol} \qquad A = 19 \text{ x } 10^{12} \text{ s}^{-1}$ Bockhorn *et. al.*, Journ Anal. and Appl. Pyrolysis **46**, 1998, 1



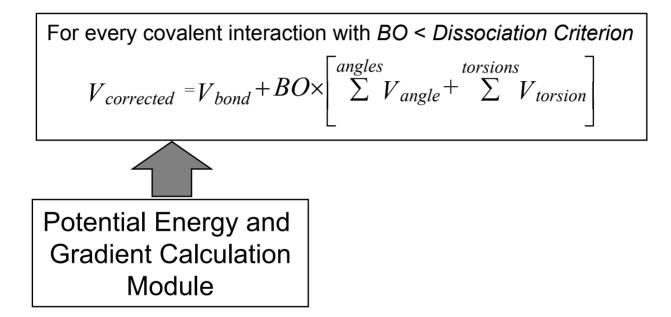
New Features of MD_REACT

- A new mechanism that allows simultaneous rupture and formation of bonds was introduced.
- Every type of chemical reaction that involves rupture and/or formation of σ and/or π bonds (with the exception of conjugated and aromatic systems) was included.
- All the chemical transformations are treated in the unified fashion based on the competition between energies of interatomic interactions. This approach results in more realistic model of reactions involving π bonds and eliminates the necessity of usage of special "effective" potentials for β scission reactions.
- The CVFF forcefield is updated to accommodate decomposition of oxygen-containing polymers (in particular, PMMA). The new bond dissociation energies are obtained from CBS-QB3 calculations performed on model molecules.



New Algorithm of MD_REACT

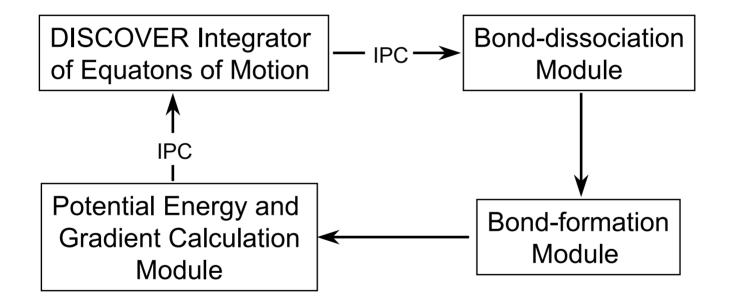
The following cycle is performed at every time step:





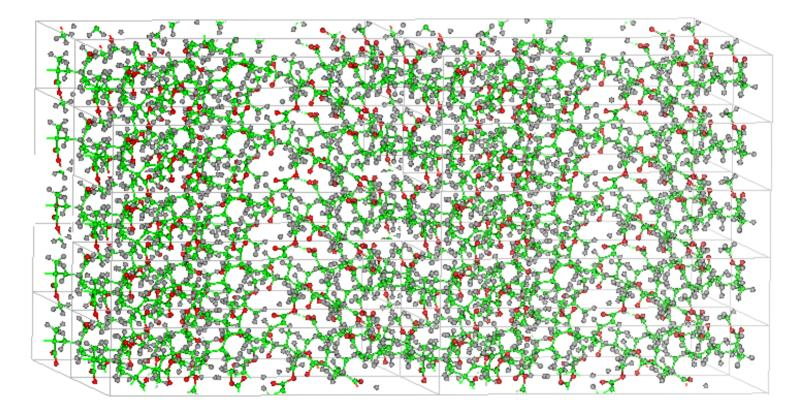
New Algorithm of MD_REACT

The following cycle is performed at every time step:





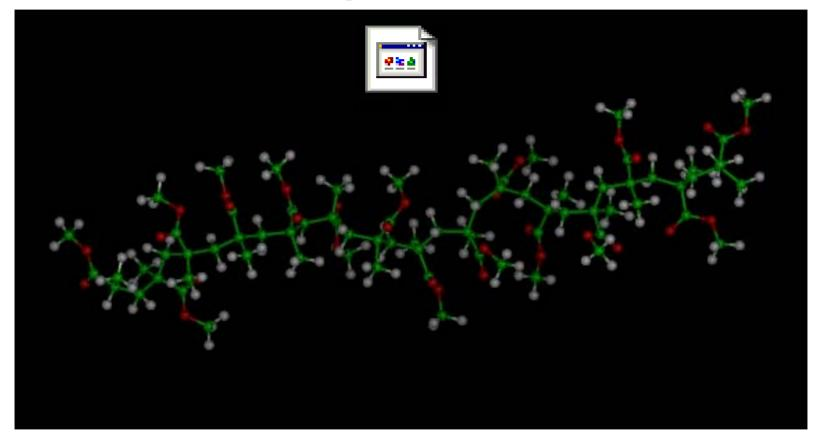
MD Simulations







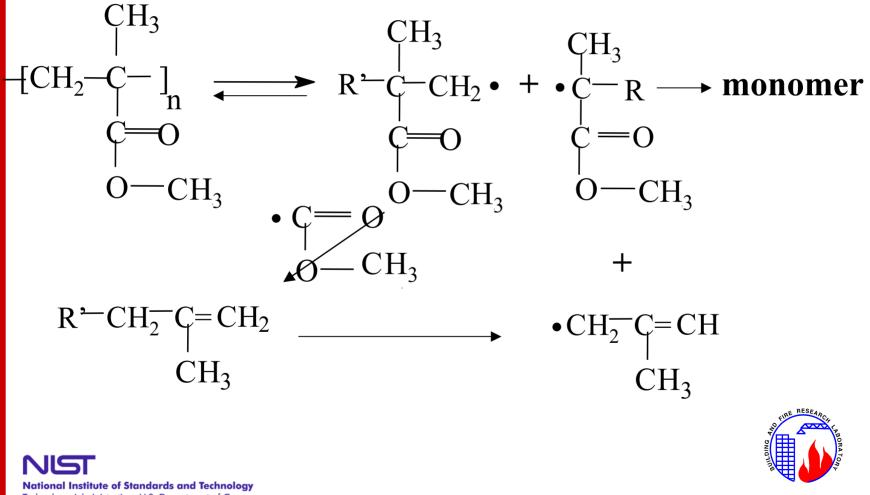
Thermal Degradation of PMMA





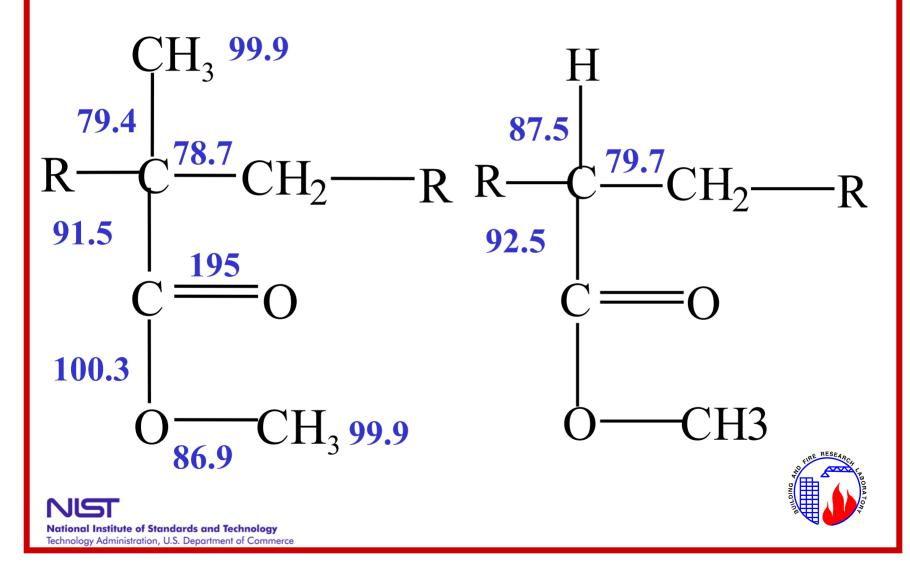


Thermal Degradation of PMMA



Technology Administration, U.S. Department of Commerce

BE's in MA and MMA



Thermal Degradation of PMA







Conclusions

- The differences in the thermal degradation chemistries of PMMA and PMA appear to be due to higher initiation temperatures required for PMA.
- Molecular modeling can be useful tool for the investigation of thermal degradation and materials flammability and the development of new and more fire resistant materials. This role will continue to expand as advances in computer technology make it possible to extend the range of applicability of molecular modeling to more complex systems.



Acknowledgements

MD_REACT was developed as part of a CRADA between NIST and Accelrys Inc. (CN 1241)

Partial support for this work was provided by the FAA under Interagency Agreement DTFA0003-92-Z-0018 monitored by Dr. Richard E.Lyon

MOLECVIEW was written by Dr. Glenn Forney (BFRL/NIST)

Dr. Robert Bohn (ITL/NIST) performed CBS-QB3 calculations on MMA



